

# STEPS FOR SCHEDULING JSAT EXAM ON PEARSON VUE PORTAL

1. Enter [www.pearsonvue.com/jsat](http://www.pearsonvue.com/jsat) on your browser address bar and use the CREATE ACCOUNT button as shown on the web page image below for new candidate. Existing candidates who have already registered earlier but not scheduled, please follow directions from Step No. 8.

The screenshot shows the Pearson VUE website for the JSAT exam. The header includes the Pearson VUE logo and navigation links: 'For test takers', 'For test owners', 'Become a test centre', and 'About Pearson VUE'. The main content area is titled 'O. P. Jindal Global University (JGU)' and describes the 'About Jindal Scholastic Aptitude test (JSAT)'. It lists various undergraduate programs offered by JGU, including B.Com (Hons.), BBA (Hons.) (3 Years), Integrated BBA- (5 Years), B.A. (Hons.) Liberal Arts & Humanities (3 Years), B.A. (Hons.) Economics (3 Years), B.A. (Hons.) Global Affairs (3 Years), and B.A. (Hons.) Media & Communication—3 Years. A section titled 'Registering for JGU' provides information about the registration process. A 'Create account' button is highlighted with a red circle. The right sidebar contains links for 'Find a test centre', 'View exams', 'Need help? Contact customer service', and 'Test accommodations'. A 'Related Links' section lists various JGU departments.

**Pearson | VUE** Contact Us EMBA (English UK)

For test takers For test owners Become a test centre About Pearson VUE

Home > Test taker home > O. P. Jindal Global University

## O. P. Jindal Global University (JGU)

### About Jindal Scholastic Aptitude test (JSAT)

JSAT is conducted by JGU as a screening test for its undergraduate programmes. It is an Online Test comprising of 120 Multiple Choice Questions covering logical reasoning, quantitative aptitude (Math) and verbal ability (English). Weightage for each category will be based on the chosen JGU programme of study. The scores will be accepted for seeking Admission into following undergraduate programme at JGU for academic year 2018-19.

- B.Com (Hons.)
- BBA (Hons.) (3 Years)
- Integrated BBA- (5 Years)
- B.A. (Hons.) Liberal Arts & Humanities (3 Years)
- B.A. (Hons.) Economics (3 Years)
- B.A. (Hons.) Global Affairs (3 Years)
- B.A. (Hons.) Media & Communication—3 Years

### Registering for JGU

Prior to scheduling the date, time slot and test centre location for JSAT, candidates are advised to complete and submit their online programme application form through the link of respective school that they wish to apply for, at [www.jgu.edu.in](http://www.jgu.edu.in). Candidates will be required to enter their JGU application number while registering for JSAT exam. JSAT scores will be considered only if candidates have submitted the programme application form at [www.jgu.edu.in](http://www.jgu.edu.in).

#### Registration and Scheduling for JSAT Exam

Interested candidates may register and schedule for JSAT online by making an Online Payment of Rs. 950 through Credit Card at [www.pearsonvue.com/jsat](http://www.pearsonvue.com/jsat) starting **1<sup>st</sup> December 2017** for academic year 2018-19. Candidates will be able to select the date, time slot and test centre of choice based on the availability of seats and take the Online Test at over 270 Pearson VUE approved test centres across India & SAARC Countries starting **3<sup>rd</sup> December 2017**.

Since each programme has limited seats to be offered on first come first serve basis, students are advised to register and take the JSAT exam at the earliest possible date.

#### Scheduling the Retake Exam

Candidates are allowed to make multiple attempts at JSAT during the year's testing period if they wish to. The best scores out of all the attempts will be considered. Candidates are required to pay for each attempt and can schedule the retake test with a gap of four or more days from their previous attempt during the testing window (subject to real time availability). Candidates will be able to select any slot, which is a minimum of 48 hours later than the time they carry out the scheduling transaction in the Pearson VUE system.

**O.P. Jindal Global University**  
A Private University Promoting Public Interest  
NAAC Accreditation - 'A' Grade

To schedule, reschedule or cancel an exam:

[Sign in](#) [Create account](#)

- [Forgot my username](#)
- [Forgot my password](#)

Find a test centre

View exams

Need help? Contact customer service

Test accommodations

#### Related Links

- > [O. P. Jindal Global University website](#)
- > [Jindal Global Business School](#)
- > [Jindal School of Liberal Arts and Humanities](#)
- > [Jindal School of Journalism & Communication](#)
- > [Jindal School of Government and Public Policy](#)
- > [Jindal School of International Affairs](#)
- > [Jindal School of Art & Architecture](#)

About JGU

JGU is a non-profit global university established by the Government of Haryana and

2. On next step, accept the Privacy Policy of Pearson VUE by ticking the check box as indicated and click, **Yes, I agree to the policies.**

The screenshot shows the 'O. P. Jindal Global University' website with a 'Privacy Policy Acceptance' dialog box open. The dialog box contains the following text: 'By accessing this website and ticking the box you understand, acknowledge, agree and accept the Pearson VUE Business Group's ("Pearson VUE"), a business of NCS Pearson, Inc., Privacy and Cookies Policy including the collection of your data and the monitoring of your entire testing session through the use of CCTV and the Terms and Conditions regarding our use of cookies and the processing operations of your personal data to support your testing experience. By providing your personal information you consent to the collection, use, transfer and processing of your personal data to Pearson VUE located in the U.S., its authorised'. Below this text are two buttons: 'Yes, I agree to the policies' (which is circled in red) and 'No, I do not agree to the policies'. The background shows the 'Enter Personal Information' form with fields for Title, First Name / Given Name, Middle Names, Last Name / Surname / Family Name, and Suffix. There are also links for 'Returning users, please sign in' and 'Privacy Policy'.

3. On next screen enter your personal information like first name, middle name (optional), surname, contact details and a valid email address where you will receive your account credential based secured information. Do note that the name you enter must be matching exactly with the identification that you are required to produce on the day of examination. For details on identifications acceptable, please refer to the exam appointment confirmation letter that you receive after you complete the exam scheduling process.

The screenshot shows the 'O. P. Jindal Global University - Create a Web Account: Step 1' form. The form is divided into two main sections: 'Personal' and 'Email'. The 'Personal' section includes fields for Title, First Name / Given Name, Middle Names, Last Name / Surname / Family Name, and Suffix. The 'Email' section includes fields for Email and Confirm Email. The form also includes a 'Returning users, please sign in' link and a 'Privacy Policy' link. The form is titled 'Enter Personal Information' and includes a note: 'Required information is marked with an asterisk (\*)'. The form also includes a note: 'Enter information on this page in the Roman alphabet. (Alphanumeric)'. The form is titled 'O. P. Jindal Global University - Create a Web Account: Step 1'.

- Click NEXT. On the next screen, you will be prompted to enter Contact Information like address & telephone number. After entering the details click on NEXT to continue:

O. P. Jindal Global University - Create a Web Account: Step 2

Enter Personal Information   Contact Information   Additional Information   Create Account

Enter Contact Information

Required information is marked with an asterisk (\*).  
Enter information on this page in the Roman alphabet. (Alphanumeric)

Address and Telephone

Address Type:  
Select one...

\*Country of Residence:  
Select one...

Company:

\*Address 1:

Address 2:

Address 3:

\*Town:

Postcode:

\*Telephone:  
+   Country Codes

Extension:

- Click NEXT and then enter your Jindal Application Number on the upcoming screen. If you haven't been provided with a JINDAL APPLICATION NUMBER, please contact Jindal Global University for the same.

Pearson | VUE

O. P. Jindal Global University - Create a Web Account: Step 3

Enter Personal Information   Contact Information   Additional Information   Create Account

Enter Additional Information

The following information is being collected on behalf of O. P. Jindal Global University.  
Required information is marked with an asterisk (\*).  
Enter information on this page in the Roman alphabet. (Alphanumeric)

\*Please enter your Jindal Application form number.

Previous   Next

6. Click NEXT. The page will ask you to create a web account with a customized username of your choice (if available) and set a password that should meet all the necessary criteria's as mentioned.

O. P. Jindal Global University - Create a Web Account: Step 4

Enter Personal Information   Contact Information   Additional Information   **Create Account**

### Create Account

All fields are required.  
Enter information on this page in the Roman alphabet. (Alphanumeric)

**Username**

💡 Your username must contain 8 or more characters.

Username:

**Password**

💡 Your password must contain:

- 8 or more characters
- a combination of uppercase and lowercase letters
- numbers (0-9) or symbols (#, \$, %, etc.)

Your password cannot include your username.

Password:

Password Strength: 

TOO SHORT

Confirm Password:

**Security Questions**

💡 Your security answers cannot contain your username and/or password.

Question: 

Select one...

Answer:

7. Click FINISH once all account-based information is entered and submitted. Candidate will receive an email with these login credentials they should be using to schedule a JSAT exam. Once all the above steps are completed, go to home page [www.pearsonvue.com/jsat](http://www.pearsonvue.com/jsat) and click on SIGN IN as indicated on image below.

# O. P. Jindal Global University ( JGU )

## About Jindal Scholastic Aptitude test ( JSAT )

JSAT is conducted by JGU as a screening test for its undergraduate programmes. It is an Online Test comprising of 120 Multiple Choice Questions covering logical reasoning, quantitative aptitude (Math) and verbal ability (English). Weightage for each category will be based on the chosen JGU programme of study. The scores will be accepted for seeking Admission into following undergraduate programme at JGU for academic year **2018-19**.


- B.Com (Hons.)
- BBA (Hons.) (3 Years)
- Integrated BBA- ( 5 Years )
- B.A. (Hons.) Liberal Arts & Humanities (3 Years)
- B.A. (Hons.) Economics (3 Years)
- B.A. (Hons.) Global Affairs (3 Years)
- B.A. (Hons) Media & Communication—3 Years

## Registering for JGU

Prior to scheduling the date, time slot and test centre location for JSAT, candidates are advised to complete and submit their online programme application form through the link of respective school that they wish to apply for, at [www.jgu.edu.in](http://www.jgu.edu.in). Candidates will be required to enter their JGU application number while registering for JSAT exam. JSAT scores will be considered only if candidates have submitted the programme application form at [www.jgu.edu.in](http://www.jgu.edu.in).

## Registration and Scheduling for JSAT Exam

Interested candidates may register and schedule for JSAT online by making an Online Payment of Rs. 950 through Credit Card at [www.pearsonvue.com/JSAT](http://www.pearsonvue.com/JSAT) starting **1<sup>st</sup> December 2017** for academic year 2018-19. Candidates will be able to select the date, time slot and test centre of choice based on the availability of seats and take the Online Test at over 270 Pearson VUE approved test centres across India & SAARC Countries starting **3<sup>rd</sup> December 2017**.



**O.P. Jindal Global University**  
A Private University Promoting Public Service  
NAAC Accreditation - 'A' Grade

To schedule, reschedule or cancel an exam:

[Sign in](#)
[Create account](#)

- [Forgot my username](#)
- [Forgot my password](#)

---

[Find a test centre](#)

---

[View exams](#)

---

[Need help? Contact customer service](#)

---



[Test accommodations](#)

---

**Related Links**

- > [O. P. Jindal Global University website](#)
- > [Jindal Global Business School](#)

8. Once signed-in successfully with your account details, you will see the below page. Click on the exam name as indicated below:

[Home](#)
[My Profile](#)
[My Order](#)
[Sign Out](#)

## Home

Signed in as:  
Client Candidate ID:

Account Sign In successfully updated.

O. P. Jindal Global University Exams

**Exam Catalogue**


- [JSAT\\_001: Jindal Scholastic Aptitude Test](#)


**My Account**

- > [My Profile](#)
- > [Account Sign In](#)
- > [Additional Information](#)
- > [Preferences](#)
- > [Exam History](#)
- > [My Receipts](#)

**Forthcoming Appointments**

You do not have any appointments scheduled.

-  **Pearson** | VUE

  
O.P.J.S. Jindal Global University  
UPEU Accredited | ISO 9001:2015 Certified

[Home](#) [My Profile](#) [My Order](#) [Sign Out](#)

## Exam Details

Signed in as:

Client Candidate ID:

**Exam:**  
JSAT\_001: Jindal Scholastic Aptitude Test  
[View Testing Policies](#)


**Price\*:**  
INR 805.08


**Language:**  
English

*\*Prices listed are based on today's date and do not include local taxes which may be applicable.*

Previous

Schedule this Exam

- 
**Pearson | VUE**



[Home](#)
[My Profile](#)
[My Order](#)
[Sign Out](#)

# Test Centre Search

























































































Signed in as: \_\_\_\_\_  
Client Candidate ID: \_\_\_\_\_


Exam Selection: JSAT\_001: Jindal Scholastic Aptitude Test | Language: English

Find test centres near:

or "55437" or "5501 Green Valley Drive, Bloomington, MN" or "Paris, France"

You can select up to three test centres to compare availability.

Test Centre	Distance* Show km	Directions
                    	0.7 	<a href="#">Get Directions</a>
                    	0.9 	<a href="#">Get Directions</a>
                    	0.9 	<a href="#">Get Directions</a>
                    	1.2 	<a href="#">Get Directions</a>





11. Select an appointment time available from the test center you have selected.

Pearson | VUE

Home My Profile My Order Sign Out

Signed In as:  
Client Candidate ID:

### Choose Appointment

Exam Selection: JSAT\_001: Jindal Scholastic Aptitude Test | Language: English

Test Centre

Change Test Centres

#### Select Date [Why can't I find an available appointment?](#)

February 2018 March 2018

Mo	Tu	We	Th	Fr	Sa	Su	Mo	Tu	We	Th	Fr	Sa	Su
5	6	7	8	9	10	11	12	13	14	15	16	17	18
19	20	21	22	23	24	25	26	27	28	29	30	31	

Available Start Times: Thursday, 22 March 2018 at Elucit Software Services Pvt Ltd

Morning	Afternoon
11:00 AM	12:00 PM
11:15 AM	12:15 PM
11:30 AM	
11:45 AM	

Previous

12. Once selected, the next screen will show you the final details once more before you proceed to make payment to schedule the JSAT exam. This screen is normally called as MY ORDER page. If you find the details are correct, please click on PROCEED TO CHECKOUT and make payment as indicated on images below.

Pearson | VUE

Home My Profile My Order Sign Out

Signed In as:  
Client Candidate ID:

### My Order

Description	Details	Price	Actions
<b>Exam</b> JSAT_001: Jindal Scholastic Aptitude Test Language: English Exam Length: 135 minutes	<b>Appointment</b> Thursday, 22 March 2018 Start Time: 11:15 am IST <a href="#">Change Appointment</a>  Location  <a href="#">Change Test Centre</a>	605.08	<a href="#">Remove</a>

Total Due

Subtotal:	605.08
Estimated Tax:	144.91
<b>ESTIMATED TOTAL DUE:</b>	<b>INR 949.99</b>

[Proceed to Checkout](#)

You can enter voucher/promotion codes on the payment screen.

13. Review your personal information again and click on NEXT.

The screenshot shows the 'Checkout - Step 1: Confirm Personal Information' page. At the top, there's a navigation bar with 'Home', 'My Profile', 'My Order', and 'Sign Out'. Below this, a progress bar highlights 'Confirm Personal Information'. A yellow box contains an important note: 'IMPORTANT: Your name must exactly match the identification document that is presented at the test centre or you will not be able to take your exam.' The form fields include 'Name:', 'Telephone:', and 'Reminder Preferences: Email'. Each field has an 'Edit' button. At the bottom, there are 'Previous' and 'Next' buttons. The 'Next' button is circled in orange.

14. Agree to the testing policies, which has information related to admission, cancellation and rescheduling of JSAT exam. Do remember to check the box, which says 'I have read & agree to the O. P. Jindal Global University Policies listed above.'

The screenshot shows the 'Checkout - Step 2: Agree to Policies' page. It features the same navigation bar and progress bar as Step 1. The main content area is titled 'O. P. Jindal Global University Policies' and lists three policies: 'Admission Policy', 'Retake Policy', and 'Re-schedule Policy'. Below these, there is a checkbox labeled 'I have read and agree to the O. P. Jindal Global University policies listed above.' which is checked. At the bottom, there are 'Previous' and 'Next' buttons. The 'Next' button is circled in orange.



15. Enter your payment information as requested.

**Pearson | VUE**

Home My Profile My Order Sign Out

Signed in as: Client Candidate ID: .

### Checkout - Step 3: Enter Payment

Confirm Personal Information Agree to Policies **Enter Payment** Submit Order Summary

**Order Total**

Subtotal:	805.05
Estimated Tax:	144.91
<b>ESTIMATED TOTAL DUE:</b>	<b>INR 949.99</b>

✓ Add a Voucher or Promo Code What is this?

Required information is marked with an asterisk (\*).

**Card Details**

We accept the following cards:

\*Card Type:  
Select one...

\*Card Number:  
(Do not include hyphens or spaces)

\*Expiry Date:  
02 2018

\*Cardholder's Name:  
(Name as it appears on the card)

16. The last step is to review your order details before the order is finally submitted. Do note that until you click on Submit Order button below and the page is successfully processed, your exam will not be scheduled.

Home My Profile My Order Sign Out

Signed in as: Client Candidate ID: .

### Checkout - Step 4: Submit Order

Confirm Personal Information Agree to Policies Enter Payment **Submit Order** Summary

Your order is NOT complete until you click the "Submit Order" button.

**Confirm Order Details**

Description	Details	Price
Exam JSAT_001: Jindal Scholastic Aptitude Test Language: English Exam Length: 135 minutes	Appointment Thursday, 22 March 2018 Start Time: 11:15 am IST Location	805.05

**Payment Details**

Exams for  
Name:  
Subrata Basak  
Client Candidate ID:  
JAT000735

**Order Total**

Subtotal:	805.05
Tax:	144.91
<b>TOTAL DUE:</b>	<b>INR 949.99</b>
<b>VISA ****7141</b>	<b>INR 949.99</b>

This online merchant, NCS Pearson, Inc., is located in the United States at 5601 Green Valley Drive, Bloomington, MN 55437.

Previous Cancel Order **Submit Order**

17. Once your appointment is successfully scheduled, you may check the same from the menu under MY ORDER. Candidate will receive an exam appointment confirmation email, which they may refer to see the identification details that is required to be produced at the test center on day of exam.
18. The MY ORDER page will also show your exam that is scheduled for an upcoming date & will prompt you to reschedule the test if you wish to change the testing date or test center. Do note that RESCHEDULE option is available only ONCE throughout a candidate history of attempting JSAT exam.

**Pearson | VUE**

Home My Profile My Order Sign Out

Signed In as:  
Client Candidate ID: .

### My Order

Description	Details	Price	Actions
<b>Exam</b> JSAT_001: Jindal Scholastic Aptitude Test Language: English Exam Length: 135 minutes	<b>Appointment</b> Thursday, Start Time: 11:00 AM <a href="#">Change Appointment</a>  <b>Location</b>   <a href="#">Change Test Centre</a>	805.08	<a href="#">Reschedule</a>

<< End of document >>